



**代理商: 深圳市琪远电子有限公司** 电话:(0755)86228541 / 17727576605 更多产品请访问: www.siitek.com.cn

# ME78M05

# 3-Terminal 0.5A Positive Voltage Regulator ME78M05

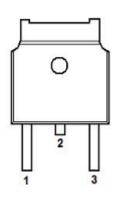
#### **General Description**

ME78M05 is a three-terminal positive regulator. Internal current limiting, thermal shutdown circuitry and safe-area compensation for the internal pass transistor combine to make these devices remarkably rugged under most operating conditions. Maximum output current, with adequate heat- sinking is 500 mA.

#### **Features**

- Output Current up to 0.5A
- Output Voltages of 5V
- Thermal Overload Protection
- Short Circuit Protection
- ●Package: TO252

# **Pin Configuration**



- 1. Input
- 2. GND
- 3. Output

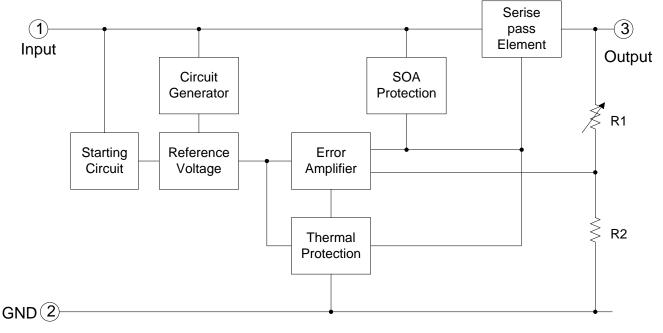
# Maximum Ratings(Ta=25°C)

Parameter	Rating	Unit
Input supply voltage : VIN	35	V
MAX. Output current:lout	500	mA
Maximum junction temperature: T <sub>j</sub>	<i>-</i> 25∼125	$^{\circ}$
Storage temperature :T <sub>str</sub>	<i>-</i> 55∼150	$^{\circ}$
Soldering temperature and time	+260 (Recommended 10S)	$^{\circ}$

Caution: The absolute maximum ratings are rated values exceeding which the product could suffer physical damage. These values must therefore not be exceeded under any conditions.



## **Block Diagram**



#### **Electrical Characteristics**

(Io =350mA, VIN=10V,0≤Tj≤125<sup>o</sup>C, unless otherwise noted)

Parameter	Symbol	Conditions	Min.	Тур.	Max.	Unit	
Output Voltage	Vo	I <sub>O</sub> =40mA, VIN=10V	4.8	5.0	5.2	V	
		$I_0$ =5mA $\sim$ 350mA VIN=7V $\sim$ 20V	4.75	5.0	5.25		
Line Regulations	LNR	VIN=7V~20V,I <sub>O</sub> =40mA	-60	-	60	mV	
Load Regulation	LDR	VIN=10V,I <sub>O</sub> =5mA-500mA	-100	-	100	mV	
Dropout Voltage	$V_{DIF}$	Tj=25 <sup>o</sup> C,lo=500mA	-	2	-	V	
Output noise Voltage	V <sub>N</sub>	f=10Hz to 100KHz	-	40	-	μV/Vo	
Ripple Rejection	PSRR	Tj=25 <sup>O</sup> C,f=120Hz,lo=300mA VIN=8V~20V	-	80	-	dB	
Peak Output Current	l <sub>pk</sub>	Tj=25°C -		1000	-	mA	
Quiescent Current	IQ	Tj=25 <sup>o</sup> C -		3.2	8	mA	
Quiescent Current Change	$\Delta I_Q$	I <sub>O</sub> =5mA-350mA	-	-	0.5	mA	
		$I_{O}$ =200mA, VIN=8V $\sim$ 20V	-	-	0.8		

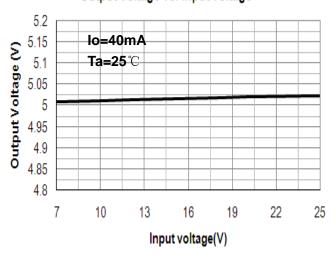
LNR: Line Regulation. The change in output voltage for a change in the input voltage. The measurement is made under conditions of low dissipation or by using pulse techniques such that the average chip temperature is not significantly affected.

LDR: Load Regulation. The change in output voltage for a change in load current at constant chip temperature.

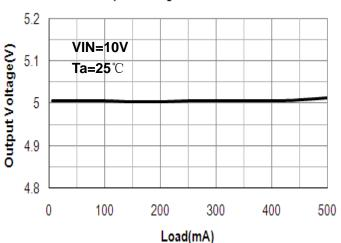


## **Type Characteristics**

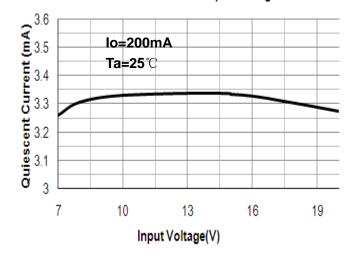
## Output Voltage vs. Input voltage



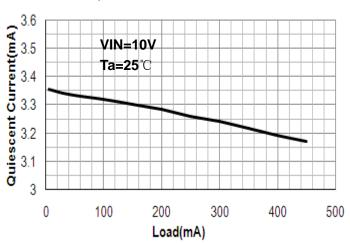
## Output Voltage vs. Load



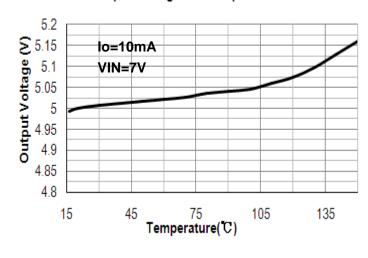
## Quiescent Current vs. Input Voltage



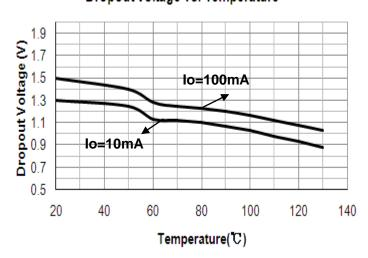
#### Quiescent Current vs. Load



## Output Voltage vs. Temperature



#### Dropout Voltage vs. Temperature





#### **Operation Description**

ME78M05 is designed with Thermal Overload Protection that shuts down the circuit when subjected to an excessive power overload condition, Internal Short Circuit Protection that limits the maximum current the circuit will pass, and Output Transistor Safe-Area Compensation that reduces the output short circuit current as the voltage across the pass transistor is increased.

In many low current applications, compensation capacitors are not required. However, it is recommended that the regulator input be bypassed with a capacitor if the regulator is connected to the power supply filter with long wire lengths, or if the output load capacitance is large. An input bypass capacitor should be selected to provide good high frequency characteristics to insure stable operation under all load conditions. A 0.33µFor larger tantalum, mylar, or other capacitor having low internal impedance at high frequencies should be chosen. The bypass capacitor should be mounted with the shortest possible leads directly across the regulator's input terminals. Normally good construction techniques should be used to minimize ground loops and lead resistance drops since the regulator has no external sense lead.

# **Typical Application Circuit**

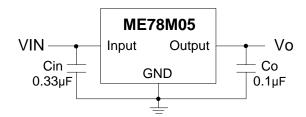


Fig.1 Fixed Output Regulator

Note:a.Cin is required if the regulator is located an appreciable distance from the power supply filter.

b. Although no output capacitor is needed for stability, it does improve transient response.

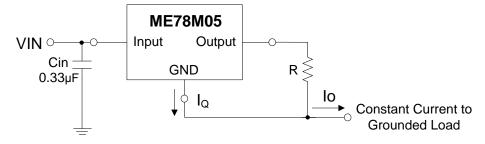


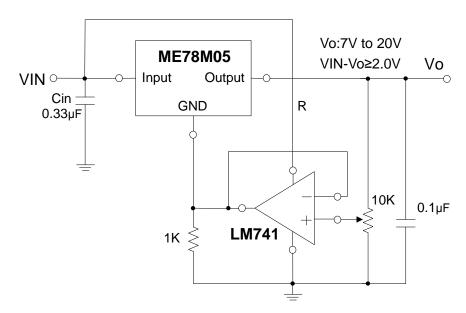
Fig.2 Constant Current Regulator

The ME78M05 regulatorcan also be used as a current source when connected as Fig.2. In order to minimize dissipation the ME78M05 is chosen in this application. Resistor R determines the current as follows:

$$I_0 = \frac{5V}{R} + I_Q$$

V01 www.microne.com.cn Page 4 of 7

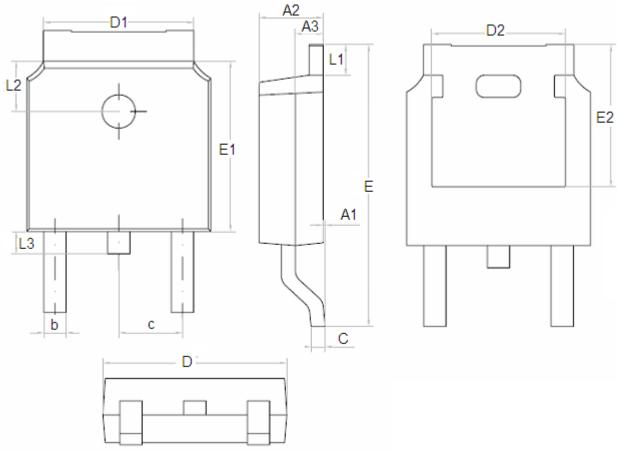




The addition of an operational amplifier allows adjustment to higher or intermediate values while retaining regulation characteristics. The minimum voltage obtainable with this arrangement is 2.0 V greater than the regulator voltage.



# Package Information Package Type:TO-252



DIM	Millir	neters	li li	nches
	Min	Max	Min	Max
A1	0	0.1	0	0.004
A2	2.20	2.40	0.0866	0.0945
A3	0.90	1.10	0.0354	0.0433
b	0.75	0.85	0.0295	0.0335
С	2.20	2.40	0.0866	0.0945
С	0.50	0.60	0.0197	0.0236
D	6.50	6.70	0.2559	0.2638
D1	5.30	5.50	0.2087	0.2165
D2	4.70	4.90	0.1850	0.1929
Е	9.90	10.30	0.3898	0.4055
E1	6.00	6.20	0.2362	0.2441
E2	5.20	5.40	0.2047	0.2126
L1	0.90	1.25	0.0354	0.0492
L2	1.70	1.90	0.0669	0.0748
L3	0.60	1.00	0.0236	0.0394



- The information described herein is subject to change without notice.
- Nanjing Micro One Electronics Inc is not responsible for any problems caused by circuits or diagrams
  described herein whose related industrial properties, patents, or other rights belong to third parties.
  The application circuit examples explain typical applications of the products, and do not guarantee the
  success of any specific mass-production design.
- Use of the information described herein for other purposes and/or reproduction or copying without the express permission of Nanjing Micro One Electronics Inc is strictly prohibited.
- The products described herein cannot be used as part of any device or equipment affecting the human body, such as exercise equipment, medical equipment, security systems, gas equipment, or any apparatus installed in airplanes and other vehicles, without prior written permission of Nanjing Micro One Electronics Inc.
- Although Nanjing Micro One Electronics Inc exerts the greatest possible effort to ensure high quality
  and reliability, the failure or malfunction of semiconductor products may occur. The user of these
  products should therefore give thorough consideration to safety design, including redundancy,
  fire-prevention measures, and malfunction prevention, to prevent any accidents, fires, or community
  damage that may ensue.

**代理商:深圳市琪远电子有限公司** 电话:(0755)86228541 / 17727576605 更多产品请访问: www.siitek.com.cn

V01 www.microne.com.cn Page 7 of 7